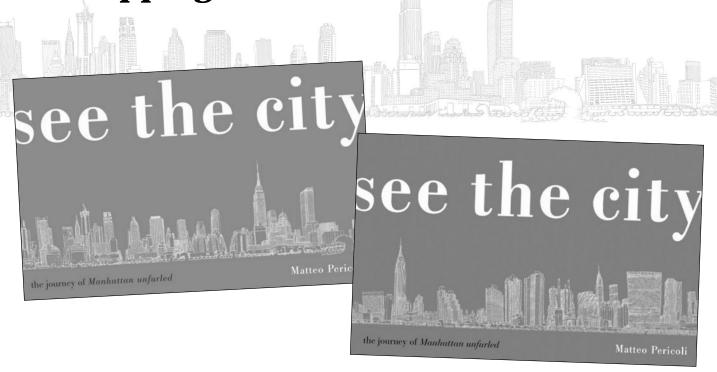
Mapping Skills Unit for Grades K-3



See the City: The Journey of Manhattan Unfurled

About the Book

Matteo Pericoli began his spectacular drawing of Manhattan in 1998. Manhattan Unfurled was published in October 2001 and was quickly embraced by New York City and the entire country. In this new version for young people, the drawing is bound into two sections (East Side and West Side) in an unusual and eye-catching new format. Pericoli adds simple text and hand-drawn labels, telling young readers how he came to create his drawing (the journey includes boat rides, a motorcycle, and hundreds of photographs). He also encourages kids to see—and draw—a place in a whole new way. "Draw everything," he tells them, "and you'll know a place as you never did before." A wonderful tribute to Manhattan, to cities, and to thinking like an artist.

Mapping Skills

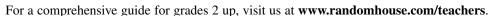
Use See the City: The Journey of Manhattan Unfurled to introduce students to mapping skills. Have students explore how they fit into the world by first having them map things they know—their bedroom, their house, their neighborhood, or their school. Then introduce more complex maps or a globe to help students understand their place in the world and to help them analyze maps of their community, other cities, and the world. Use the reproducible activity pages below to help you start your mapping unit.

Vocabulary

Make sure your students are familiar with common words used in maps. Write words on chart paper and discuss as a group the meanings, then hang it up in classroom for students to refer to throughout the unit.

North
South
East
West
Compass Rose
Globe
Key/Legend
Location

See the City: The Journey of <u>Manhattan Unfurled</u> by Matteo Pericoli is available at your library or bookstore.





Name:	



Maps can show you where you are—in your bedroom, in your house . . .

Make a map of				
	Dura C		July July	

Tour House		

See the City: The Journey of <u>Manhattan Unfurled</u> by Matteo Pericoli is available at your library or bookstore.





Name:		



Or in your school, in your town, in your state, or in the world!

Make a map of			Continue and the second	
Your Street		Santa		
Your Town				
Tour Town				

Extension: Once students are ready, ask students to continue this activity by mapping their state, the United States, and the world.

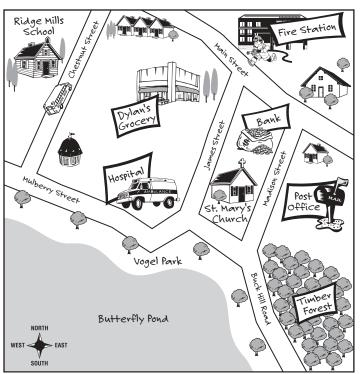
See the City: The Journey of Manhattan Unfurled by Matteo Pericoli is available at your library or bookstore.

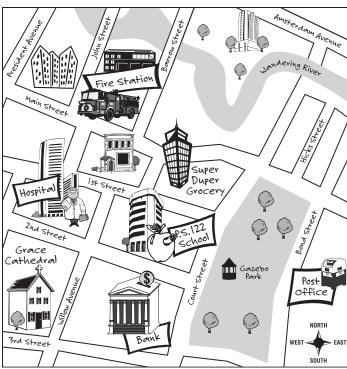




- 20	
Name:	
value.	

Big cities or small towns, maps help people get around.





MAP A MAP B

Which map looks most like	e your town?
Pick a map and give direct	ions to get from the post office to the hospital.
Map: A or B (CIRCLE ONE)	Directions:
Pick a map and give directi	ions to get from the school to the fire station.
Map: A or B (CIRCLE ONE)	Directions:
Pick a map and give direct	ions to get from the park to the bank.
Map: A or B (CIRCLE ONE)	Directions:

See the City: The Journey of Manhattan Unfurled by Matteo Pericoli

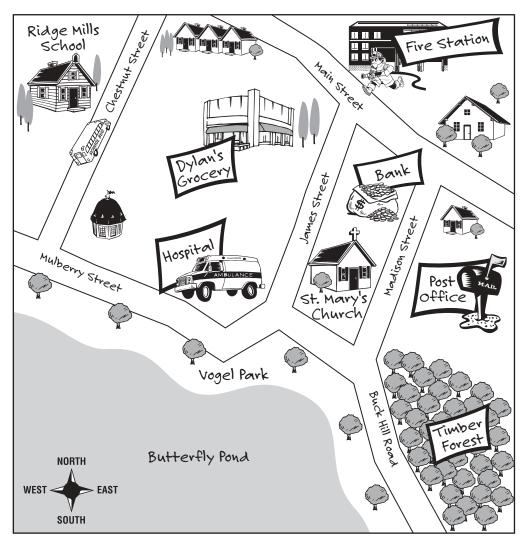
is available at your library or bookstore.





Name:	
Name:	
rame.	

Using the word box, fill in the correct words to make the statements true based on the map above.



NORTH EAST SOUTH WEST

The park is ______ of the bank.

The post office is ______ of the hospital.

The fire station is ______ of the church.

The school is ______ of the grocery store.

See the City: The Journey of Manhattan Unfurled by Matteo Pericoli is available at your library or bookstore.



