BUS SAFETY Activity Fun Book



Suffolk Transportation Service, Inc.

suffolkbus.com



Match-a-Rule

"Safety Rules for Riding On the School Bus"

Directions:

- 1. Match each phrase in column "A" with one from column "B" to make a complete and accurate sentence.
- 2. Draw a line that connects the two phrases.

A

Take your seat

Stay in your seat

Talk

Always keep all body parts

Keep aisles _

Obey the rules

Be courteous to the

Carry your belongings

Think of the bus as your property. Don't

Open windowns only

Talk to the driver only if

B

in a backpack.

with the driver's permission.

damage any part of it.

quickly.

bus driver and other riders.

for the entire ride.

there is an emergency.

clear at all times.

inside the bus.

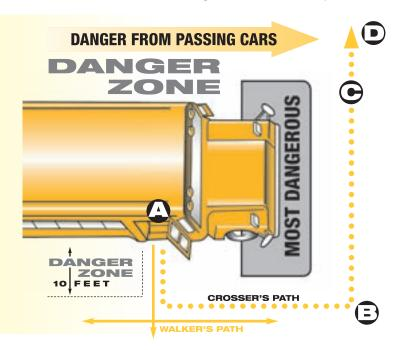
quietly.

and the bus driver.

"Crossing the Street Safely"

Here are the four most important steps to getting on and off the bus and crossing the street safely.

- A. The driver will let you off when traffic has stopped. Wait until you are told it is safe to cross. Look to the left and right when you get off the bus.
- **B.** Walk forward along the side of the road to a point 10 feet in front of the bus. Make sure that the bus driver sees you.
- C. After the driver signals you to cross, stay protected by the bus and look both ways to make sure no cars are coming from either direction. Do not cross if cars are still coming towards you.
- When you are sure that all vehicles have stopped and the way is clear, carefully walk across the street.



Busword

Use the WORD BANK to answer the questions and fill in the School Bus Rules on the crossword.

			ı	2	
4		5			
					ı 🔏

Across & Down

 $1\ \&\ 2.\ \ Don't\ (1)\underline{\hspace{1cm}} or\ (2)\underline{\hspace{1cm}} while\ getting\ on\ the\ bus.$

9 & 10. Don't put (9)___or (10)___out of the bus window.

6 7

Across

- 3. Never___under the school bus.
- 6. Look both ways before crossing the ____.
- 11. Always cross at least ten ____in front of the bus.
- 12. Wait until the ____stops to get off.

Down

- 4. Never to or from the bus.
- 5. It is important to _____to the school bus driver.
- 7. Always be on ____for the school bus.
- 8. Always ____in your assigned seat.


12		

10

Word Bank

ARMS • BUS • FEET
HANDS • LISTEN • PUSH
RUN • TIME • SHOVE
SIT • STREET • CRAWL

11





Word Seek

"Riding the School Bus"

Can you find these hidden words in the puzzle?

LISTEN TIRES

TRAFFIC STOP SIGN

STUDENT SEAT

SAFETY STEPS

WINDOWS BUS DRIVER

DANGER SCHOOL

DOOR EXIT PASSENGER

3.

"Jurn into a prince...



...not a Bully Frog!"

Bully Frog Word Find

Can you find these hidden words in the puzzle?

BUS STOP
DRIVER
BULLY
KIND
FROG
NICE
LISTEN
SEAT BELT
FRIENDLY
BACKPACK

Z	В	E	Т	0	E	L	P	Т	G	P	M
G	Α	I	L	E	Т	L	E	D	0	0	R
Y	C	E	E	S	N	L	Ι	R	R	Т	0
L	K	E	В	R	I	I	E	F	F	S	E
R	P	Α	Т	S	C	Α	Y	R	S	S	D
A	A	P	Α	S	E	L	R	Т	U	U	N
Е	С	R	E	Т	L	Т	S	Α	E	В	I
R	K	L	S	U	D	R	I	V	E	R	K
K	Η	S	В	E	N	E	Т	S	I	L	P
Y	L	D	N	E	I	R	F	L	R	E	С



Bullying, Harassment or Intimidation will not be tolerated on the school bus.

Always be Kind and Courteous.

"Make the Wise Choice"

Directions: Complete the following sentences by filling in the blanks with a word from the list below:

Front Early Seat **Book bags** Touch Head Step Bus Talk Off See Listen Get to the bus stop 5 minutes ______

- Cross in ______ of the bus. _____quietl<u>y</u>. Keep your _____ inside the window. Stay in your _____.
- Place on your lap.
- Wait until the _____ stops before you stand.
- Watch your .
- Make sure you can _____ the bus driver before crossing.
- 10. Don't ______ emergency doors or windows.
- 11. Get _____the bus carefully.
- 12. Remember to ______ to the bus driver at all times.



Did you know...


- When a bus stops on a 2 lane roadway to pick-up or drop off students, all lanes of traffic must stop.
- State law requires all school buses to stop at railroad crossings and prohibits a school bus from making a right on red.
- · Most school bus accidents occur when motorists try to "beat the bus". Remember your child could be in that bus.

Your Partners In Safety

You...Our Children...and Suffolk Transportation Service







Suffolk Transportation Service, Inc.

10 Moffitt Blvd., Bay Shore, NY 11706 • 631.665.3245 Visit suffolkbus.com for more games and safety tips.



